Uploading a video to SchoolTube

Log In to SchoolTube. If you have not created a SchoolTube account, please follow the step-by-step instructions here.

Click: Upload in upper-middle of screen.



Create: **Video Title**. This should be descriptive of what the video highlights.

Create: Video Description. This is include teacher name, school, and grade, when applicable.

Option, create: **Tags**. Tags are **optional** labels for the video. These should be simple and generic labels. We will have our own filtering system, so this is not a necessary step.

Option, select: **Category** and **Subcategory**. These are **optional**. Most videos will fall under the category and subcategory listed below.

Upload a Video

Video Details		
Video Title	NumberGridSentenceFrames	
Description	KelliPetrick-Lenox-Gr3	
Tags	Math	
Category	Academics & Education	•
Subcategory	Professional Development	•

Select: **Just My School**. All videos in this collection must have this Video Privacy Setting to meet security guidelines for sharing videos with students.

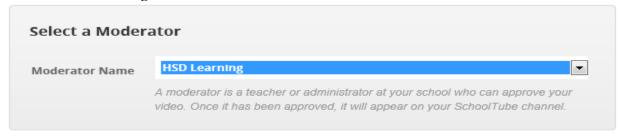


Option: Select a Moderator.


Once your account has been approve (1-2 business days), you should leave this field as "Select a Moderator" and not use the drop down menu. Your videos will automatically be approved.



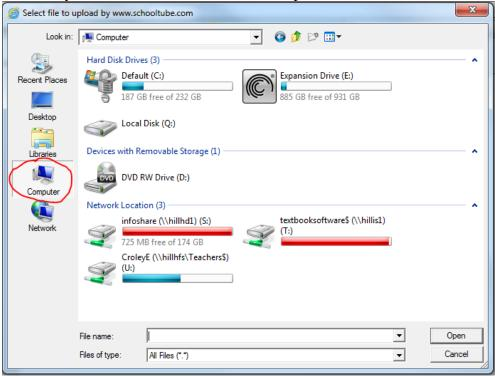
Until your account has been approve, select **HSD Learning** as the Moderator. This will send an email to the HSD Verge team to make the video available.



Click: Select File.

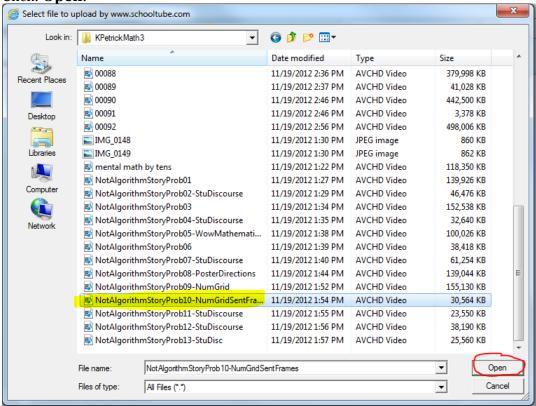


This will open a Windows Explorer menu from which you can select your video. Your video will most likely be stored somewhere in the "Computer" location.




Select your video file.

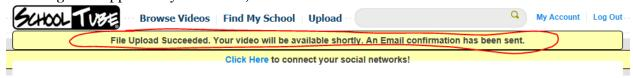
Click: Open.



Once loaded, the green bar will be completely full, and



a message will appear on your screen, and



you will receive a confirmation email with a link to the video.



A video was just successfully uploaded. It should be available here once processed and approved:

http://www.schooltube.com/video/88a87b07ed90472098c2

Note: Please make **all** information about your video is filled out correctly **before** selecting the video. Once the video is selected, you cannot easily go back to change this information.