How to upload your SchoolTube video link to the HSD Video Collection share site

Highlight and copy: the url from your SchoolTube confirmation email.



A video was just successfully uploaded. It should be available here once processed and approved:

http://www.schooltube.com/video/88a87b07ed90472098c2

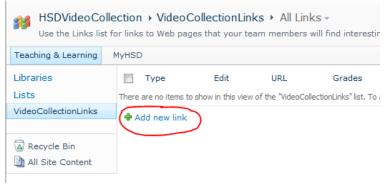
Open: HSD Video Collection (https://my.hsd.k12.or.us/sites/OSP/videoshare/default.aspx) or Click: HSD Video Collection from the *Teaching & Learning* navigation bar.



Click: VideoCollectionLinks.



Click: Add new link.

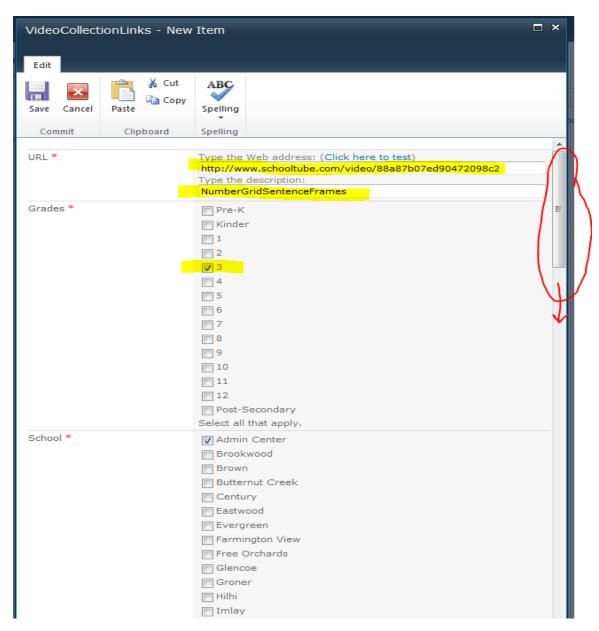


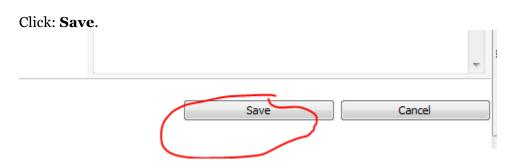
Complete: VideoCollectionLinks-New Item form.

Paste: video URL from email (you can also get this on SchoolTube if necessary)

Type the description: This is should be the video title, without spaces.

Check boxes: use the circled scroll-down bar to access all the filter fields. Those with a red asterisk are required fields.





To Edit: Click **Edit**.



To access other options: use title drop menu.

